

## CHCRUS

This is the accepted manuscript made available via CHORUS. The article has been published as:

## Results from the first use of low radioactivity argon in a dark matter search

P. Agnes *et al.* (DarkSide Collaboration) Phys. Rev. D **93**, 081101 — Published 8 April 2016 DOI: 10.1103/PhysRevD.93.081101

## Results from the first use of low radioactivity argon in a dark matter search

P. Agnes,<sup>1</sup> L. Agostino,<sup>2</sup> I. F. M. Albuquerque,<sup>3,4</sup> T. Alexander,<sup>5,6</sup> A. K. Alton,<sup>7</sup> K. Arisaka,<sup>8</sup> H. O. Back,<sup>3,9</sup> B. Baldin,<sup>6</sup> K. Biery,<sup>6</sup> G. Bonfini,<sup>10</sup> M. Bossa,<sup>11,10</sup> B. Bottino,<sup>12,13</sup> A. Brigatti,<sup>14</sup> J. Brodsky,<sup>3</sup> F. Budano,<sup>15, 16</sup> S. Bussino,<sup>15, 16</sup> M. Cadeddu,<sup>17, 18</sup> L. Cadonati,<sup>5</sup> M. Cadoni,<sup>17, 18</sup> F. Calaprice,<sup>3</sup> N. Canci,<sup>19,10</sup> A. Candela,<sup>10</sup> H. Cao,<sup>3</sup> M. Cariello,<sup>13</sup> M. Carlini,<sup>10</sup> S. Catalanotti,<sup>20,21</sup> P. Cavalcante,<sup>22,10</sup> A. Chepurnov,<sup>23</sup> A. G. Cocco,<sup>21</sup> G. Covone,<sup>20,21</sup> L. Crippa,<sup>24,14</sup> D. D'Angelo,<sup>24,14</sup> M. D'Incecco,<sup>10</sup> S. Davini,<sup>11,10</sup> S. De Cecco,<sup>2</sup> M. De Deo,<sup>10</sup> M. De Vincenzi,<sup>15,16</sup> A. Derbin,<sup>25</sup> A. Devoto,<sup>17,18</sup> F. Di Eusanio,<sup>3</sup> G. Di Pietro,<sup>10,14</sup> E. Edkins,<sup>26</sup> A. Empl,<sup>19</sup> A. Fan,<sup>8</sup> G. Fiorillo,<sup>20,21</sup> K. Fomenko,<sup>27</sup> G. Forster,<sup>5,6</sup> D. Franco,<sup>1</sup> F. Gabriele,<sup>10</sup> C. Galbiati,<sup>3,14</sup> C. Giganti,<sup>2</sup> A. M. Goretti,<sup>10</sup> F. Granato,<sup>20, 28</sup> L. Grandi,<sup>29</sup> M. Gromov,<sup>23</sup> M. Guan,<sup>30</sup> Y. Guardincerri,<sup>6, 29</sup> B. R. Hackett,<sup>26</sup> K. Herner,<sup>6</sup> E. V. Hungerford,<sup>19</sup> Al. Ianni,<sup>31,10</sup> An. Ianni,<sup>3,10</sup> I. James,<sup>15,16</sup> C. Jollet,<sup>32</sup> K. Keeter,<sup>33</sup> C. L. Kendziora,<sup>6</sup> V. Kobychev,<sup>34</sup> G. Koh,<sup>3</sup> D. Korablev,<sup>27</sup> G. Korga,<sup>19,10</sup> A. Kubankin,<sup>35</sup> X. Li,<sup>3</sup> M. Lissia,<sup>18</sup> P. Lombardi,<sup>14</sup> S. Luitz,<sup>36</sup> Y. Ma,<sup>30</sup> I. N. Machulin,<sup>37,38</sup> A. Mandarano,<sup>11,10</sup> S. M. Mari,<sup>15,16</sup> J. Maricic,<sup>26</sup> L. Marini,<sup>12,13</sup> C. J. Martoff,<sup>28, a</sup> A. Meregaglia,<sup>32</sup> P. D. Meyers,<sup>3</sup> T. Miletic,<sup>28</sup> R. Milincic,<sup>26</sup> D. Montanari,<sup>6</sup> A. Monte,<sup>5</sup> M. Montuschi,<sup>10</sup> M. Monzani,<sup>36</sup> P. Mosteiro,<sup>3</sup> B. J. Mount,<sup>33</sup> V. N. Muratova,<sup>25</sup> P. Musico,<sup>13</sup> J. Napolitano,<sup>28</sup> A. Nelson,<sup>3</sup> S. Odrowski,<sup>10</sup> M. Orsini,<sup>10</sup> F. Ortica,<sup>39,40</sup> L. Pagani,<sup>12,13</sup> M. Pallavicini,<sup>12,13</sup> E. Pantic,<sup>41, b</sup> S. Parmeggiano,<sup>14</sup> K. Pelczar,<sup>42</sup> N. Pelliccia,<sup>39,40</sup> S. Perasso,<sup>1</sup> A. Pocar,<sup>5,3</sup> S. Pordes,<sup>6</sup> D. A. Pugachev,<sup>37,38</sup> H. Qian,<sup>3</sup> K. Randle,<sup>5</sup> G. Ranucci,<sup>14</sup> A. Razeto,<sup>10,3</sup> B. Reinhold,<sup>26</sup> A. L. Renshaw,<sup>8,19</sup> A. Romani,<sup>39,40</sup> B. Rossi,<sup>21,3</sup> N. Rossi,<sup>10</sup> D. Rountree,<sup>22</sup> D. Sablone,<sup>10</sup> P. Saggese,<sup>14</sup> R. Saldanha,<sup>29</sup> W. Sands,<sup>3</sup> S. Sangiorgio,<sup>43</sup> C. Savarese,<sup>11,10</sup> E. Segreto,<sup>44</sup> D. A. Semenov,<sup>25</sup> E. Shields,<sup>3</sup> P. N. Singh,<sup>19</sup> M. D. Skorokhvatov,<sup>37,38</sup> O. Smirnov,<sup>27</sup> A. Sotnikov,<sup>27</sup> C. Stanford,<sup>3</sup> Y. Suvorov,<sup>8, 10, 37</sup> R. Tartaglia,<sup>10</sup> J. Tatarowicz,<sup>28</sup> G. Testera,<sup>13</sup> A. Tonazzo,<sup>1</sup> P. Trinchese,<sup>20</sup> E. V. Unzhakov,<sup>25</sup> A. Vishneva,<sup>27</sup> B. Vogelaar,<sup>22</sup> M. Wada,<sup>3</sup> S. Walker,<sup>20, 21</sup> H. Wang,<sup>8</sup> Y. Wang,<sup>30, 8, 45</sup> A. W. Watson,<sup>28</sup> S. Westerdale,<sup>3</sup> J. Wilhelmi,<sup>28</sup> M. M. Wojcik,<sup>42</sup> X. Xiang,<sup>3</sup> J. Xu,<sup>3</sup> C. Yang,<sup>30</sup> J. Yoo,<sup>6</sup> S. Zavatarelli,<sup>13</sup> A. Zec,<sup>5</sup> W. Zhong,<sup>30</sup> C. Zhu,<sup>3</sup> and G. Zuzel<sup>42</sup> (The DarkSide Collaboration)

<sup>1</sup>APC, Université Paris Diderot, CNRS/IN2P3, CEA/Irfu, Obs. de Paris, Sorbonne Paris Cité, Paris 75205, France <sup>2</sup>LPNHE Paris, Université Pierre et Marie Curie, Université Paris Diderot, CNRS/IN2P3, Paris 75252, France

<sup>3</sup>Department of Physics, Princeton University, Princeton, NJ 08544, USA

<sup>4</sup>Instituto de Física, Universidade de São Paulo, São Paulo 05508-090, Brazil

<sup>5</sup>Amherst Center for Fundamental Interactions and Dept. of

Physics, University of Massachusetts, Amherst, MA 01003, USA

<sup>6</sup>Fermi National Accelerator Laboratory, Batavia, IL 60510, USA

<sup>7</sup>Department of Physics, Augustana University, Sioux Falls, SD 57197, USA

<sup>8</sup>Department of Physics and Astronomy, University of California, Los Angeles, CA 90095, USA

<sup>9</sup>Pacific Northwest National Laboratory, Richland, WA 99354, USA

<sup>10</sup>Laboratori Nazionali del Gran Sasso, Assergi AQ 67010, Italy

<sup>11</sup>Gran Sasso Science Institute, L'Aquila AQ 67100, Italy

<sup>12</sup>Department of Physics, Università degli Studi, Genova 16146, Italy

<sup>13</sup>Istituto Nazionale di Fisica Nucleare, Sezione di Genova, Genova 16146, Italy

<sup>14</sup>Istituto Nazionale di Fisica Nucleare, Sezione di Milano, Milano 20133, Italy

<sup>15</sup>Istituto Nazionale di Fisica Nucleare, Sezione di Roma Tre, Roma 00146, Italy

<sup>16</sup>Department of Physics and Mathematics, Università degli Studi Roma Tre, Roma 00146, Italy

<sup>17</sup>Department of Physics, Università degli Studi, Cagliari 09042, Italy

<sup>18</sup>Istituto Nazionale di Fisica Nucleare, Sezione di Cagliari, Cagliari 09042, Italy

<sup>19</sup>Department of Physics, University of Houston, Houston, TX 77204, USA

<sup>20</sup>Department of Physics, Università degli Studi Federico II, Napoli 80126, Italy

<sup>21</sup>Istituto Nazionale di Fisica Nucleare, Sezione di Napoli, Napoli 80126, Italy

<sup>22</sup>Department of Physics, Virginia Tech, Blacksburg, VA 24061, USA

<sup>23</sup>Skobeltsyn Institute of Nuclear Physics, Lomonosov Moscow State University, Moscow 119991, Russia <sup>24</sup>Department of Physics, Università degli Studi, Milano 20133, Italy

<sup>25</sup>St. Petersburg Nuclear Physics Institute NRC Kurchatov Institute, Gatchina 188350, Russia

<sup>26</sup>Department of Physics and Astronomy, University of Hawai'i, Honolulu, HI 96822, USA

<sup>27</sup> Joint Institute for Nuclear Research, Dubna 141980, Russia

<sup>28</sup>Department of Physics, Temple University, Philadelphia, PA 19122, USA

<sup>29</sup>Kavli Institute, Enrico Fermi Institute, and Dept. of Physics, University of Chicago, Chicago, IL 60637, USA

<sup>30</sup>Institute of High Energy Physics, Beijing 100049, China

<sup>31</sup>Laboratorio Subterráneo de Canfranc, Canfranc Estación 22880, Spain

<sup>32</sup>IPHC, Université de Strasbourg, CNRS/IN2P3, Strasbourg 67037, France

<sup>33</sup>School of Natural Sciences, Black Hills State University, Spearfish, SD 57799, USA

<sup>34</sup>Institute for Nuclear Research, National Academy of Sciences of Ukraine, Kiev 03680, Ukraine

<sup>35</sup> Radiation Physics Laboratory, Belgorod National Research University, Belgorod 308007, Russia

<sup>36</sup> SLAC National Accelerator Laboratory, Menlo Park, CA 94025, USA

<sup>37</sup>National Research Centre Kurchatov Institute, Moscow 123182, Russia

<sup>38</sup>National Research Nuclear University MEPhI, Moscow 115409, Russia

<sup>39</sup>Department of Chemistry, Biology and Biotechnology, Università degli Studi, Perugia 06123, Italy

<sup>40</sup>Istituto Nazionale di Fisica Nucleare, Sezione di Perugia, Perugia 06123, Italy

<sup>41</sup>Department of Physics, University of California, Davis, CA 95616, USA

<sup>42</sup>Smoluchowski Institute of Physics, Jagiellonian University, Krakow 30348, Poland

<sup>43</sup>Lawrence Livermore National Laboratory, Livermore, CA 94550, USA

<sup>44</sup>Institute of Physics Gleb Wataghin, Universidade Estadual de Campinas, São Paulo 13083-859, Brazil

<sup>45</sup>School of Physics, University of Chinese Academy of Sciences, Beijing 100049, China

(Dated: March 22, 2016)

Liquid argon is a bright scintillator with potent particle identification properties, making it an attractive target for direct-detection dark matter searches. The DarkSide-50 dark matter search here reports the first WIMP search results obtained using a target of low-radioactivity argon. DarkSide-50 is a dark matter detector, using two-phase liquid argon time projection chamber, located at the Laboratori Nazionali del Gran Sasso. The underground argon is shown to contain <sup>39</sup>Ar at a level reduced by a factor  $(1.4 \pm 0.2) \times 10^3$  relative to atmospheric argon. We report a background-free null result from  $(2616 \pm 43) \text{ kg d}$  of data, accumulated over 70.9 live-days. When combined with our previous search using an atmospheric argon, the 90% C.L. upper limit on the WIMP-nucleon spin-independent cross section based on zero events found in the WIMP search regions, is  $2.0 \times 10^{-44} \text{ cm}^2$   $(8.6 \times 10^{-44} \text{ cm}^2, 8.0 \times 10^{-43} \text{ cm}^2)$  for a WIMP mass of  $100 \text{ GeV}/c^2$   $(1 \text{ TeV}/c^2, 10 \text{ TeV}/c^2)$ .

PACS numbers: 29.40.Gx, 95.35.+d, 95.30.Cq, 95.55.Vj

The existence of dark matter in the Universe is inferred from abundant astrophysical and cosmological observations [33–35]. The DarkSide-50 experiment searches for dark matter in the form of weakly interacting massive particles (WIMPs) [36], whose collisions with argon nuclei would produce nuclear recoils (NRs) with tens of keV energy. Liquid argon (LAr) is a bright scintillator and allows for efficient drift and extraction of the ionization electrons. Pulse shape discrimination (PSD) in LAr allows electron recoil (ER) events from  $\beta$ - $\gamma$  backgrounds to be rejected relative to the NR events expected from WIMP scattering at the  $1.5 \times 10^7$ level or better [37, 38]. However, atmospheric argon (AAr) contains ~1 Bq/kg of cosmic-ray produced <sup>39</sup>Ar activity [39, 40]. A source of argon with reduced <sup>39</sup>Ar activity is a crucial requirement for developing experiments that will push argon-based WIMP dark matter direct detection searches to their highest possible sensitivity. This report presents the first results from a direct-detection WIMP dark matter search using a target of low radioactivity argon (UAr), which was extracted and purified in a multiyear effort [41–44].

The DarkSide-50 two-phase (liquid-gas) Argon Time Projection Chamber (LAr TPC) is mounted at the center of a Liquid Scintillator Veto (LSV) described in Ref. [45]. The LSV is instrumented with 110 PMTs and filled with 30 t of boron-loaded liquid scintillator. Surrounding the LSV is a 1 kt Water Cerenkov Veto (WCV) instrumented with 80 PMTs. Signals from the LSV and WCV are used to reject events in the LAr TPC caused by cosmicray muons [46, 47], cosmogenic (muon-induced) neutrons [48, 49] or radiogenic neutrons and  $\gamma$ -rays from radioactive contamination in the detector components.

The LAr TPC is fully described in Ref. [38]. A total of 38 3" PMTs, 19 positioned at the top and 19 at the bottom of a  $(46.4 \pm 0.7)$  kg active target of UAr detect primary scintillation (S1) and gas scintillation from drifted ionization electrons (S2) resulting from ionizing radiation interactions. The TPC drift field is 200 V/cm and the extraction field is 2.8 kV/cm. PSD of ER events is based on the single parameter f<sub>90</sub>, the fraction of S1 light detected in the first 90 ns of the pulse. The S1 and S2 signals together enable 3D event localization. The transverse (x-y)position is determined from the hit pattern of the

<sup>&</sup>lt;sup>a</sup> jeff.martoff@temple.edu

<sup>&</sup>lt;sup>b</sup> pantic@ucdavis.edu

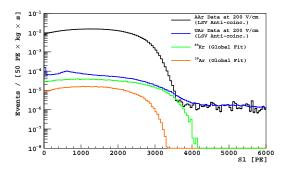


FIG. 1. Live-time normalized S1 pulse integral spectra from single-scatter events in AAr (black) and UAr (blue) taken with 200 V/cm drift field. Also shown are the <sup>85</sup>Kr (green) and <sup>39</sup>Ar (orange) levels as inferred from a MC fit. Note the peak in the lowest bin of the UAr spectrum, which is due to <sup>37</sup>Ar from cosmic-ray activation. The peak at ~600 PE is due to  $\gamma$ -ray Compton backscatters.

S2 signal on the top PMT array, while the vertical (z) position is inferred from the drift time separating the S1 and S2 signals. The S1 response is corrected for z-dependence, and the S2 response is corrected for radial dependence, normalizing both to the respective centers of the detector. Other spatial dependencies are not significant (S1 radial dependence is <3%, S2 z-dependence is consistent with an electron drift lifetime >5 ms). The fully corrected zero-field TPC photoelectron yield with UAr at the <sup>83m</sup>Kr peak energy is  $(8.1 \pm 0.2)$  PE/keV, 2% higher than that quoted in Ref. [38], due to small changes in the baseline finding and pulse identification algorithms.

Fig. 1 compares the UAr and AAr data of the S1 pulse integral spectrum. A z-cut (residual mass of  $\sim 34 \text{ kg}$ ) has been applied to remove  $\gamma$ -ray events from the anode and cathode windows. Events identified as multiple scatters or coincident with a prompt signal in the LSV have also been removed. To compare the ER background from UAr with that from AAr, a GEANT4 [50, 51] MC simulation of the DarkSide-50 LAr TPC, LSV, and WCV detectors was developed. The simulation accounts for material properties, optics, and readout noise, and also includes a model for LAr scintillation and recombination. The MC is tuned to agree with the high statistics <sup>39</sup>Ar data taken with AAr [38]. A simultaneous MC fit to the S1 spectrum taken with field off (see Fig. 6 in Appendix A), S1 spectrum with field on, and the z-position distribution of events, determines the <sup>39</sup>Ar and <sup>85</sup>Kr activities in the UAr to be  $(0.73 \pm 0.11) \,\mathrm{mBq/kg}$  and  $(2.05 \pm 0.13) \,\mathrm{mBq/kg}$  respectively. The fitted <sup>39</sup>Ar and <sup>85</sup>Kr activities are also shown in Fig. 1. The uncertainties in the fitted activities are dominated by systematic uncertainties from varying fit conditions. The <sup>39</sup>Ar activity of the UAr corresponds to a reduction by a factor of  $(1.4 \pm 0.2) \times 10^3$  relative to AAr. This is signif-

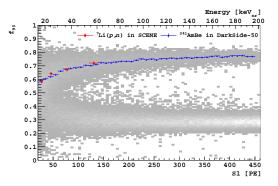


FIG. 2.  $f_{90}$  NR median vs. S1 from a high-rate *in situ* AmBe calibration (blue) and scaled from SCENE measurements (red points). Grey points indicate the upper NR band from the AmBe calibration and lower ER band from  $\beta$ - $\gamma$  backgrounds. Events in the region between the NR and ER bands are due to inelastic scattering of high energy neutrons, accidentals, and correlated neutron and  $\gamma$ -ray emission by the AmBe source.

icantly beyond the upper limit of 150 established in [44].

An independent estimate of the <sup>85</sup>Kr decay rate in UAr is obtained by identifying  $\beta$ - $\gamma$  coincidences from the 0.43 % decay branch to metastable <sup>85m</sup>Rb with mean lifetime 1.46 µs. This method gives a decay rate of <sup>85</sup>Kr via <sup>85m</sup>Rb of  $(33.1 \pm 0.9)$  events/d in agreement with the value  $(35.3 \pm 2.2)$  events/d obtained from the known branching ratio and the spectral fit result. The presence of <sup>85</sup>Kr in UAr is unexpected. We have not attempted to remove krypton from the UAr, although cryogenic distillation would likely do this very effectively. The <sup>85</sup>Kr in UAr could come from atmospheric leaks or from natural fission underground, which produces <sup>85</sup>Kr in deep underground water reservoirs at specific activities similar to those of <sup>39</sup>Ar [52].

As in Ref. [38], we determine the nuclear recoil energy scale from the S1 signal using the photoelectron yield of NRs relative to <sup>83m</sup>Kr measured in the SCENE experiment [53, 54], and the zero-field photoelectron yield for <sup>83m</sup>Kr measured in DarkSide-50. An *in-situ* calibration with an AmBe source was also performed, allowing a check of the f<sub>90</sub> medians obtained for NRs in DarkSide-50 with those scaled from SCENE, as shown in Fig. 2. Contamination from inelastic or coincident electromagnetic scattering cannot easily be removed from AmBe calibrations, so we still derive our NR acceptance from SCENE data where available.

High performance neutron vetoes are necessary to exclude NR events due to radiogenic or cosmic-ray produced neutrons from the WIMP search. In the AAr exposure [38], the vetoing efficiency of the LSV was limited to  $98.5\pm0.5\%$  by deadtime considerations given the ~150 kBq of <sup>14</sup>C in the scintillator, resulting from the unintended use of trimethylborate (TMB). For the UAr dataset, the LSV contains a scintillator mixture of low radioactivity TMB from a different supplier at 5% concentration by mass. As a result, the <sup>14</sup>C activity in the LSV scintillator is now only  $\sim 0.3$  kBq.

Neutron capture on  ${}^{10}B$  in the scintillator occurs with a 22 µs lifetime through two channels [45, 55]:

The reduced radioactivity of the LSV scintillator allowed us to operate with a veto window of 6 times the neutron capture lifetime and a threshold low enough to veto on the signal from the  $\alpha$  and <sup>7</sup>Li (g.s) capture channel. Using AmBe calibration data we measured that this signal is quenched to  $30\pm5\,\mathrm{PE}$ , well above our analysis threshold of  $6\,\mathrm{PE}$ . The 478 keV  $\gamma$ -ray accompanying the <sup>7</sup>Li<sup>\*</sup> channel gives at least 240 PE and is easily detected. From AmBe data and MC simulations, we estimate a detection efficiency of > 99.1 % [45] for radiogenic neutrons when using the neutron capture signals only. This estimate is a lower limit since the calculation neglects the neutron thermalization signal from the scintillator. The main detection inefficiency is due to the fraction of the neutron captures on <sup>1</sup>H in which the 2.2 MeV de-excitation  $\gamma$ -ray is fully absorbed in inert materials rather than in the scintillator.

The data for the WIMP search were acquired using a simple majority trigger requiring a threshold number of channels in the LAr TPC to present hits within a 100 ns window. The trigger efficiency is essentially 100 % for NRs in our WIMP search region. We perform a non-blind physics analysis, where the LAr TPC event selection and data analysis procedures are intentionally kept as similar as possible to those used in the AAr exposure [38]. After data quality cuts, we obtain 70.9 live-days of WIMP search data with the UAr.

Events are further required to have only one valid and unsaturated S1, one valid S2 pulse with position-corrected value greater than 100 PE, and up to one "S3" pulse, due to S2-induced photoionization of the cathode. A pulse is identified as S3 if the time difference between S2 and the pulse matches the maximum drift time. Additionally, we remove events in which the S1 light is abnormally concentrated in a single PMT, which could be due to an afterpulse or to a Cherenkov interaction in a PMT window piled up with a normal S1 pulse. The much lower <sup>39</sup>Ar rate in UAr revealed a higher fraction of spurious events, leading us to adjust the cut to reject 5% of events rather than 1% as in the AAr run.

The remaining events are subject to being vetoed as neutron-associated. Events are vetoed if the LSV

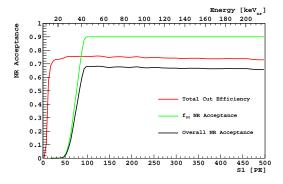


FIG. 3. Combined acceptance of all TPC and veto cuts (red), acceptance of the  $f_{90}$  NR cut (green) and the final cumulative NR acceptance in UAr data (black).

detected a prompt signal near the LAr TPC trigger time or if the LSV detected a delayed signal above 3 PE within 200 µs after a TPC interaction (delayed neutron captures). Events with LSV activity preceding the LAr TPC signal by up to  $\sim$ 8 µs are also vetoed to account for possible delayed neutron events in the TPC. Finally, all LAr TPC events are rejected for 2 s after a TPC trigger in coincidence with any large-amplitude muon-like event in the WCV or LSV to eliminate delayed neutrons possibly produced by the muon.

With the same z-cuts in the TPC as in Ref. [38], a fiducial mass of  $(36.9 \pm 0.6)$  kg remains. No xy cut is applied because the PSD, z-cut and veto cuts are more than adequate to remove the  $\gamma$ -ray background strongly concentrated at the boundaries of the sensitive volume. Surface backgrounds from  $\alpha$ -emitters of the natural radioactive decay chains have been identified and studied, but none of these survive the standard cuts to give background in the WIMP search region at the present background and exposure levels.

The combined acceptance of all TPC and veto cuts to retain single-scatter NR events is shown as a function of S1 in Fig. 3. The acceptance is > 70 % and approximately independent of S1 above 20 PE, with the major loss being due to the dead time from the delayed neutron capture veto cut. The distribution of the  $1.26 \times 10^5$  events in the f<sub>90</sub> vs. S1 plane which remain after all cuts is shown in Fig. 4.

As was done for the AAr exposure, the WIMP search region is defined as a region in the  $f_{90}$  vs. S1 plane having known high acceptance for NRs and low expected leakage of single-scatter ER events, with an energy region of interest of 20 PE to 460 PE in S1 (13 keV<sub>nr</sub> to 201 keV<sub>nr</sub>). NR acceptance curves are established using the median  $f_{90}$  values for NRs measured in the SCENE experiment [53, 54], inserted into a statistical model for the  $f_{90}$  distribution, as described in Refs. [37, 38, 56]. Above 57 keV<sub>nr</sub>, where SCENE data are unavailable, the

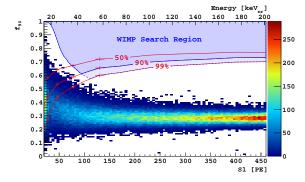


FIG. 4. Distribution of events in the  $f_{90}$  vs S1 plane surviving all cuts in the energy region of interest. Shaded blue with solid blue outline: WIMP search region. The red points (with their uncertainties) are derived from the SCENE measurements of NR acceptance. The  $f_{90}$  acceptance contours are drawn by connecting the red points and extending the contours using DarkSide-50 AmBe data (see text). Lighter shaded blue with dashed blue line show that extending the WIMP search region to 99 %  $f_{90}$  NR acceptance is still far from ER backgrounds.

NR  $f_{90}$  medians are taken from DarkSide-50 AmBe calibration data (see Fig. 2).

The expected single-scatter ER leakage is calculated from the same statistical model for the ER  $f_{90}$  distribution as described in Ref. [38], fitted to the high statistics <sup>39</sup>Ar data from the AAr exposure, and scaled to the number of events in the UAr data sample. The WIMP search region is then defined by intersecting the 90% NR acceptance line with the curve corresponding to a leakage of less than 0.01 events/(5-PE bin) from the single-scatter ER background into the WIMP search region. This procedure predicts a total of less than 0.1 leakage events. As can be seen in Fig. 4, there are in fact no events in the WIMP search region in the present UAr exposure.

We can compare the observed number of "neutron events"—events within the WIMP search region that pass the TPC cuts and are accompanied by veto signals—with our MC prediction. We do not observe any neutron events in the present exposure. In the previous AAr exposure of 47.1 live-days [38] we observed two. One of the AAr neutron events was classified as cosmogenic based on its WCV and LSV signals. Combining the two exposures, we observe 1 radiogenic neutron event in 118 live-days of data, which is in agreement with our MC prediction of  $(2 \pm 2)$  events before the veto cuts. MC simulations for the UAr exposure predict that < 0.02 radiogenic neutrons would produce events in the TPC and remain un-vetoed. The un-vetoed cosmogenic neutron background is expected to be small compared to the radiogenic neutron background [49].

Dark matter limits from the present exposure are determined from our WIMP search region using the

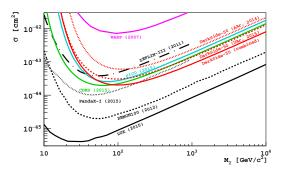


FIG. 5. Spin-independent WIMP-nucleon cross section 90% C.L. exclusion plots for the DarkSide-50 AAr (dotted red) and UAr campaigns (dashed red), and combination of the UAr and AAr [38] campaigns (solid red). Also shown are results from LUX [58](solid black), XENON100 [59] (dashed black), PandaX-I [60] (dotted black), CDMS [61] (solid green), PICO [62] (solid cyan), ZEPLIN-III [63] (dash dotted black) and WARP [64] (magenta).

standard isothermal galactic WIMP halo parameters  $(v_{\text{escape}}=544 \text{ km/s}, v_0=220 \text{ km/s}, v_{\text{Earth}}=232 \text{ km/s},$  $\rho_{\rm dm} = 0.3 \,{\rm GeV}/(c^2 \,{\rm cm}^3)$ , see [38] and references cited therein). Given the background-free result shown above, we derive a 90 % C.L. exclusion curve corresponding to the observation of 2.3 events for spin-independent interactions. The null result of the UAr exposure sets the upper limit on the WIMP-nucleon spin-independent cross section of  $3.1 \times 10^{-44} \text{ cm}^2$   $(1.4 \times 10^{-43} \text{ cm}^2, 1.3 \times 10^{-42})$  $cm^2$ ) for a WIMP mass of  $100 \, GeV/c^2 (1 \, TeV/c^2)$  $10 \,\mathrm{TeV}/c^2$ ). When combined [57] with the null result of our previous AAr exposure, we obtain an upper limit of  $2.0 \times 10^{-44} \text{ cm}^2$  ( $8.6 \times 10^{-44} \text{ cm}^2$ )  $8.0 \times 10^{-43} \,\mathrm{cm}^2$ ) for a WIMP mass of  $100 \,\mathrm{GeV}/c^2$  $(1 \,\mathrm{TeV}/c^2, 10 \,\mathrm{TeV}/c^2)$ . Fig. 5 compares these limits to those obtained by other experiments.

The DarkSide-50 detector is currently accumulating exposure in a stable, low-background configuration with the characteristics described above. We plan to conduct a 3 yr dark matter search with increased calibration statistics and several improvements in data analysis (see Fig. 7 in Appendix A). These first results show that UAr can significantly extend the potential of argon for WIMP dark matter searches. The ER rejection previously demonstrated in AAr data and the reduction of <sup>39</sup>Ar shown here already imply that UAr exposures of at least 5.5 tonne-yr can be made free of <sup>39</sup>Ar background.

## ACKNOWLEDGMENTS

The DarkSide-50 Collaboration would like to thank LNGS and its staff for invaluable technical and logistical support. This report is based upon work supported by the US NSF (Grants PHY-0919363, PHY-1004072, PHY-PHY-1242585, PHY-1314483, PHY-1004054.1314507 and associated collaborative grants; Grants PHY-1211308 and PHY-1455351), the Italian Istituto Nazionale di Fisica Nucleare, the US DOE (Contract Nos. DE-FG02-91ER40671 and DE-AC02-07CH11359), and the Polish NCN (Grant UMO-2012/05/E/ST2/02333). We thank the staff of the Fermilab Particle Physics, Scientific and Core Computing Divisions for their support. We acknowledge the financial support from the UnivEarthS Labex program of Sorbonne Paris Cité (ANR-10-LABX-0023 and ANR-11-IDEX-0005-02) and from the São Paulo Research Foundation (FAPESP).

Appendix A: Field off spectra and S2/S1 cut

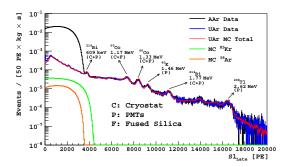


FIG. 6. Comparison of the measured field off spectra for the UAr (blue) and AAr (black) targets, normalized to exposure. Also shown are the MC fit to the UAr data (red) and individual components of  ${}^{85}$ Kr (green) and  ${}^{39}$ Ar (orange) extracted from the fit.

Fig. 6 compares the measured field off spectra for the UAr (blue) and AAr (black) targets, normalized to exposure. The horizontal axis ("S1-late") is the integral of the S1 pulse from 90 ns to  $7\mu$ s, which includes ~70% of the total S1 light for electron recoils (ERs). Despite the sacrifice of photoelectron statistics, use of S1-late avoids distortion of the spectra by digitizer saturation at high S1 values (S1>2 × 10<sup>3</sup> PE) and, with the asymmetry correction for S1 described above, gives a net improvement in the pulse height resolution. The background  $\gamma$ -ray lines originate from identified levels of <sup>238</sup>U, <sup>232</sup>Th, <sup>40</sup>K, and <sup>60</sup>Co in the detector construction materials and are consistent with the expectations from our materials screening. The repeatability in the positions of the peaks in the AAr and UAr data shows the stability of the detector system as a whole.

Fig. 7 demonstrates available improvements in background rejection, which we do not utilize in this

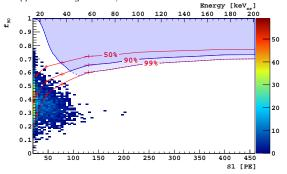


FIG. 7. Distribution of events in the  $f_{90}$  vs S1 plane which survive all quality and physics cuts (including veto cuts), and which in addition survive a radial cut and a S2/S1 cut. Shaded blue with solid blue outline: WIMP search region. Lighter shaded blue with dashed blue line show that extending the WIMP search region to 99%  $f_{90}$  NR acceptance is still far away from ER backgrounds..

analysis. When adding an S2/S1 cut (requiring that S2/S1 be lower than the median value for NRs) and also xy fiducialization (requiring the reconstructed radius to be less than 10 cm), we obtain an even greater separation between the events surviving the selection and the previously defined WIMP search region. Should a signal appear in the region of interest, the S2/S1 parameter would provide a powerful additional handle in understanding its origin.

- [33] S. M. Faber and J. S. Gallagher, Annu. Rev. Astro. Astrophys. 17, 135 (1979).
- [34] D. N. Spergel, Phys. Rev. D 37, 1353 (1988).
- [35] D. Clowe et al., Ap. J. 648, L109 (2006).
- [36] J. L. Feng, Annu. Rev. Astro. Astrophys. 48, 495 (2010).
- [37] M. G. Boulay and A. Hime, Astropart. Phys. 25, 179 (2006).
- [38] P. Agnes et al. (The DarkSide Collaboration), Phys. Lett. B **743**, 456 (2015).
- [39] H. H. Loosli, Earth and Planetary Science Letters

**63**, 51 (1983).

- [40] P. Benetti et al. (The WArP Collaboration), Nucl. Inst. Meth. A 574, 83 (2007).
- [41] D. Acosta-Kane et al., Nucl. Inst. Meth. A 587, 46 (2008).
- [42] H. O. Back et al., arXiv:1204.6024v2 (2012).
- [43] H. O. Back et al., arXiv:1204.6061v2 (2012).
- [44] J. Xu et al., Astropart. Phys. 66, 53 (2015).
- [45] P. Agnes et al. (The DarkSide Collaboration), arXiv:1512.07896v1 (2015).
- [46] G. Bellini et al. (The Borexino Collaboration),

JINST 6, P05005 (2011).

- [47] G. Bellini et al. (The Borexino Collaboration), JCAP **1205**, 015 (2012).
- [48] G. Bellini et al. (The Borexino Collaboration), JCAP 1308, 049 (2013).
- [49] A. Empl, E. V. Hungerford, R. Jasim, and P. Mosteiro, JCAP **1408**, 064 (2014).
- [50] S. Agostinelli et al., Nucl. Inst. Meth. A 506, 250 (2003).
- [51] J. Allison et al., IEEE Trans. Nucl. Sci. 53, 270 (2006).
- [52] B. E. Lehmann, S. N. Davis, and J. T. Fabryka-Martin, Water Resour. Res. 29, 2027 (2010).
- [53] T. Alexander et al. (The SCENE Collaboration), Phys. Rev. D 88, 092006 (2013).
- [54] H. Cao et al. (The SCENE Collaboration), Phys. Rev. D 91, 092007 (2015).
- [55] A. Wright, P. Mosteiro, B. Loer, and F. P. Calaprice, Nucl. Inst. Meth. A 644, 18 (2011).
- [56] D. V. Hinkley, Biometrika 56, 635 (1969).
- [57] S. Yellin, :1105.2928 (2011).
- [58] D. S. Akerib et al. (The LUX Collaboration), arXiv:1512.03506v1 (2015).
- [59] E. Aprile et al. (The XENON100 Collaboration), Phys. Rev. Lett. **109**, 181301 (2012).
- [60] X. Xiao et al., Phys. Rev. D **92**, 052004 (2015).
- [61] R. Agnese et al. (The SuperCDMS Collaboration), Phys. Rev. D 92, 072003 (2015).
- [62] C. Amole et al. (The PICO Collaboration), Phys. Rev. Lett. **114**, 231302 (2015).
- [63] D. Y. Akimov et al., Phys. Lett. B **709**, 14 (2012).
- [64] P. Benetti et al. (The WArP Collaboration), Astropart. Phys. 28, 495 (2008).
- [33] S. M. Faber and J. S. Gallagher, Annu. Rev. Astro. Astrophys. 17, 135 (1979).
- [34] D. N. Spergel, Phys. Rev. D 37, 1353 (1988).
- [35] D. Clowe et al., Ap. J. **648**, L109 (2006).
- [36] J. L. Feng, Annu. Rev. Astro. Astrophys. 48, 495 (2010).
- [37] M. G. Boulay and A. Hime, Astropart. Phys. 25, 179 (2006).
- [38] P. Agnes et al. (The DarkSide Collaboration), Phys. Lett. B **743**, 456 (2015).
- [39] H. H. Loosli, Earth and Planetary Science Letters 63, 51 (1983).
- [40] P. Benetti et al. (The WArP Collaboration), Nucl. Inst. Meth. A 574, 83 (2007).
- [41] D. Acosta-Kane et al., Nucl. Inst. Meth. A 587, 46 (2008).
- [42] H. O. Back et al., arXiv:1204.6024v2 (2012).
- [43] H. O. Back et al., arXiv:1204.6061v2 (2012).
- [44] J. Xu et al., Astropart. Phys. 66, 53 (2015).
- [45] P. Agnes et al. (The DarkSide Collaboration), arXiv:1512.07896v1 (2015).
- [46] G. Bellini et al. (The Borexino Collaboration), JINST 6, P05005 (2011).
- [47] G. Bellini et al. (The Borexino Collaboration), JCAP **1205**, 015 (2012).
- [48] G. Bellini et al. (The Borexino Collaboration), JCAP **1308**, 049 (2013).
- [49] A. Empl, E. V. Hungerford, R. Jasim, and

P. Mosteiro, JCAP 1408, 064 (2014).

- [50] S. Agostinelli et al., Nucl. Inst. Meth. A 506, 250 (2003).
- [51] J. Allison et al., IEEE Trans. Nucl. Sci. 53, 270 (2006).
- [52] B. E. Lehmann, S. N. Davis, and J. T. Fabryka-Martin, Water Resour. Res. 29, 2027 (2010).
- [53] T. Alexander et al. (The SCENE Collaboration), Phys. Rev. D 88, 092006 (2013).
- [54] H. Cao et al. (The SCENE Collaboration), Phys. Rev. D 91, 092007 (2015).
- [55] A. Wright, P. Mosteiro, B. Loer, and F. P. Calaprice, Nucl. Inst. Meth. A 644, 18 (2011).
- [56] D. V. Hinkley, Biometrika 56, 635 (1969).
- [57] S. Yellin, :1105.2928 (2011).
- [58] D. S. Akerib et al. (The LUX Collaboration), arXiv:1512.03506v1 (2015).
- [59] E. Aprile et al. (The XENON100 Collaboration), Phys. Rev. Lett. **109**, 181301 (2012).
- [60] X. Xiao et al., Phys. Rev. D 92, 052004 (2015).
- [61] R. Agnese et al. (The SuperCDMS Collaboration), Phys. Rev. D 92, 072003 (2015).
- [62] C. Amole et al. (The PICO Collaboration), Phys. Rev. Lett. **114**, 231302 (2015).
- [63] D. Y. Akimov et al., Phys. Lett. B **709**, 14 (2012).
- [64] P. Benetti et al. (The WArP Collaboration), Astropart. Phys. 28, 495 (2008).